

DPLK Generali Equity

May 2024

EQUITY UNIT LINK ABOUT GENERALI GROUP

Generali Group is one of the largest global insurance and asset management providers. Established in 1831, it is present in over 50 countries in the world, with a total premium income of \in 82.5 billion in 2023. With almost 82,000 employees serving 70 million customers, the Group has a leading position in Europe and a growing presence in Asia and Latin America. At the heart of Generali's strategy is its Lifetime Partner commitment to customers, achieved through innovative and personalised solutions, best-in-class customer experience and its digitalised global distribution capabilities. The Group has fully embedded sustainability into all strategic choices, with the aim to create value for all stakeholders while building a fairer and more resilient society.

ABOUT GENERALI INDONESIA

PT Asuransi Jiwa Generali Indonesia (Generali Indonesia) is part of the Generali Group operating in Indonesia since 2008 and developing its insurance business through multiple distribution channels, including agency, bancassurance, corporate solutions, and direct channels. Aligned with the vision to become a Lifetime Partner for customers, Generali Indonesia offers innovative product solutions for life protection, health, critical illness, and retirement planning for individual and corporate customers.

Currently, Generali Indonesia is supported by more than 10,000 professional agents and is entrusted to protect over 400,000 customers in Indonesia. PT Asuransi Jiwa Generali Indonesia is licensed and supervised by the Financial Services Authority (OJK).

INVESTMENT OBJECTIVE

To provide optimum return in the long-run within a measurable risk.

RISK CATEGORY

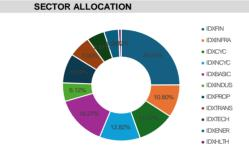
High	
------	--

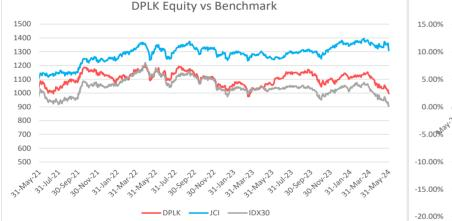
PORTFOLIO ALLOCATION DETAILS

Cash	7.32%
Money Market	0.00%
Equity	92.68%

UNIT PRICE

TOP HOLDING (In Alphabetical Order) Astra International Tbk Autopedia Sukses Lestari Tbk Bank Central Asia Tbk Bank Mandiri (Persero) Tbk Bank Rakyat Indonesia (Persero) Tbk Indocement Tunggal Prakarsa Tbk Nippon Indosari Corpindo Tbk Summarecon Agung Tbk Telkom Indonesia (Persero) Tbk XI Axiata Tbk *No related Parties	
Autopedia Sukses Lestari Tbk Bank Central Asia Tbk Bank Mandiri (Persero) Tbk Bank Rakyat Indonesia (Persero) Tbk Indocement Tunggal Prakarsa Tbk Nippon Indosari Corpindo Tbk Summarecon Agung Tbk Telkom Indonesia (Persero) Tbk XI Axiata Tbk	TOP HOLDING (In Alphabetical Order)
Bank Central Asia Tbk Bank Mandiri (Persero) Tbk Bank Rakyat Indonesia (Persero) Tbk Indocement Tunggal Prakarsa Tbk Nippon Indosari Corpindo Tbk Summarecon Agung Tbk Telkom Indonesia (Persero) Tbk XI Axiata Tbk	Astra International Tbk
Bank Mandiri (Persero) Tbk Bank Rakyat Indonesia (Persero) Tbk Indocement Tunggal Prakarsa Tbk Nippon Indosari Corpindo Tbk Summarecon Agung Tbk Telkom Indonesia (Persero) Tbk XI Axiata Tbk	Autopedia Sukses Lestari Tbk
Bank Rakyat Indonesia (Persero) Tbk Indocement Tunggal Prakarsa Tbk Nippon Indosari Corpindo Tbk Summarecon Agung Tbk Telkom Indonesia (Persero) Tbk XI Axiata Tbk	Bank Central Asia Tbk
Indocement Tunggal Prakarsa Tbk Nippon Indosari Corpindo Tbk Summarecon Agung Tbk Telkom Indonesia (Persero) Tbk XI Axiata Tbk	Bank Mandiri (Persero) Tbk
Nippon Indosari Corpindo Tbk Summarecon Agung Tbk Telkom Indonesia (Persero) Tbk XI Axiata Tbk	Bank Rakyat Indonesia (Persero) Tbk
Summarecon Agung Tbk Telkom Indonesia (Persero) Tbk XI Axiata Tbk	Indocement Tunggal Prakarsa Tbk
Telkom Indonesia (Persero) Tbk XI Axiata Tbk	Nippon Indosari Corpindo Tbk
XI Axiata Tbk	Summarecon Agung Tbk
	Telkom Indonesia (Persero) Tbk
*No related Parties	XI Axiata Tbk
	*No related Parties





987



INVESTMENT RETURN	1mth	3mth	12mth	YTD	2023	2022	2021	2020	2019	Since Inception
DPLK Generali Equity	-6.39%	######	-5.66%	######	6.02%	-7.06%	10.82%	-4.89%	5.29%	-0.43%
IHSG*	-3.64%	-4.72%	5.09%	-4.15%	6.16%	4.09%	10.08%	-5.09%	1.70%	30.89%
IDX30**	-8.16%	######	-12.61%	######	1.45%	-1.80%	-1.03%	-9.31%	2.42%	-9.53%

*IHSG (Jakarta Composite Index)

**IDX30 (Blue Chip Stocks)

Market Commentary

DPLK Generali Equity recorded a performance of -6.39% in May 2024. The JCI recorded a performance of -3.64% in May 2024, falling from around 7230 to around 6970. The speculations on when the FED would cut its rate, the global market fluctuations, the geopolitical tensions in the Middle East, and the sharp corrections of several highly speculative large-cap domestic stocks might have contributed to the higher market volatility and the sharp equity market correction. The negative sentiments generated by these events lowered the optimism of market participants and made investing in the domestic market less appealing. Regardless, Indonesia's fundamentals remained strong and supportive, as shown by the high manufacturing PMI (52.1 in May vs. 52.9 in April), a slightly lowered inflation rate (2.84% YoY in May vs. 3.00% YoY in April), its increased foreign exchange reserves (USD139 billion in May vs. USD136.2 billion in April), and the stable Rupiah (IDR/USD 16,255 in May vs. 16,262 in April). Nevertheless, the following large-cap stocks represented the stock market movement this month (e.g., BBCA -5.61%, BREN -10.84%, AMMN +24.48%, TPIA +21.12%, BBRI -12.15%, BYAN -5.15%, BMRI -14.49%, TLKM - 8.52%, ASII -16.70%, BBNI -16.19%).

OTHER INFORMATION

Launching Date	: 16 Februari 2015
NAV on Lauching Date	: Rp 1,000/unit
Currency	: IDR
Total AUM	: Rp 67,951,986,524.48
Total Unit	: 68,829,723.9000 units
Fund Manager	: Generali Indonesia
Custodian Bank	: Deutsche Bank
Valuation Method	: Daily

DISCLAIMER :

DPLK GENERALI EQUITY IS A FUND ON UNIT-LINK PRODUCT OFFERED BY PT ASURANSI JIWA GENERALI INDONESIA. THIS REPORT HAS BEEN PREPARED BY PT ASURANSI JIWA GENERALI INDONESIA FOR INFORMATIONAL PURPOSE ONLY. THIS REPORT IS NOT A SOLICITATION TO SUBSCRIBE. ALL RELEVANT THINGS HAS BEEN CONSIDERED TO MAKE SURE THE REPORT IS CORRECT, BUT THERE IS NO GUARANTEE THAT THE INFORMATION IS ACCURATE AND COMPLETE. PT ASURANSI JIWA GENERALI INDONESIA SHALL ASSUME NO LIABILITY FOR ANY LOSS ARISING FROM RELIANCE ON IT. PAST PERFORMANCE IS NOT NECESSARILY A GUIDE TO FUTURE PERFORMANCE. THE UNIT PRICE MAY RISE AS WELL AS FALL AND AS SUCH PERFORMANCE CANNOT BE GUARANTEED. POTENTIAL INVESTOR SHOULD CONSULT THEIR FINANCIAL CONSULTANT BEFORE INVESTING.



DPLK Generali Fixed Income

May 2024

FIXED INCOME UNIT LINK

ABOUT GENERALI GROUP

Generali Group is one of the largest global insurance and asset management providers. Established in 1831, it is present in over 50 countries in the world, with a total premium income of \in 82.5 billion in 2023. With almost 82,000 employees serving 70 million customers, the Group has a leading position in Europe and a growing presence in Asia and Latin America. At the heart of Generali's strategy is its Lifetime Partner commitment to customers, achieved through innovative and personalised solutions, best-in-class customer experience and its digitalised global distribution capabilities. The Group has fully embedded sustainability into all strategic choices, with the aim to create value for all stakeholders while building a fairer and more resilient society.

ABOUT GENERALI INDONESIA

PT Asuransi Jiwa Generali Indonesia (Generali Indonesia) is part of the Generali Group operating in Indonesia since 2008 and developing its insurance business through multiple distribution channels, including agency, bancassurance, corporate solutions, and direct channels. Aligned with the vision to become a Lifetime Partner for customers, Generali Indonesia offers innovative product solutions for life protection, health, critical illness, and retirement planning for individual and corporate customers.

Currently, Generali Indonesia is supported by more than 10,000 professional agents and is entrusted to protect over 400,000 customers in Indonesia. PT Asuransi Jiwa Generali Indonesia is licensed and supervised by the Financial Services Authority (OJK).

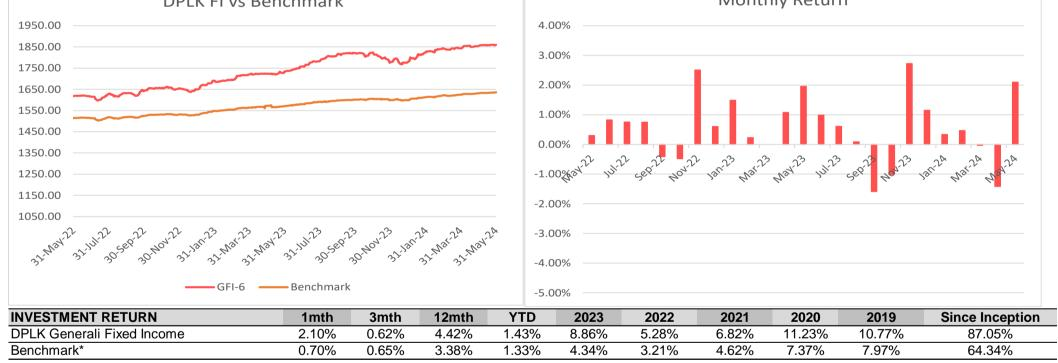
INVESTMENT OBJECTIVE

To provide a relatively stable and attractive return by taking into consideration the reliability of the securities' issuers.

RISK CATEGORY

Medium





*45% Infovesta Govt Bond Index plus 45% Infovesta Corp Bonds Index plus 10% 1-Month Jakarta Interbank Offered Rate (JIBOR) - net, since November 2018

Market Commentary

DPLK Generali Fixed Income recorded performance of +2.10% in May 2024. In May 2024, the 5-year government bond yield decreased from 7.241% to 7.007%, while the 10year yield dropped from 7.348% to 7.037%. The FED continued its cautious stance in balancing inflation control policies and economic growth support. The FED rate remained in the target range of 5.25%–5.50% in May. With high global uncertainties, the stable U.S. Treasury yields were attractive to investors seeking safe-haven assets, making emerging market bonds less attractive in comparison. Regardless, the rupiah was stable (IDR/USD 16,255 in April vs. 16,262 in April), and the yields on Indonesian government bonds remained competitive, still offering attractive returns in a low-interest-rate global environment, reflecting the country's economic resilience and positive investor sentiment. Meanwhile, BI had decided to maintain its rates at 6.25% to preserve future stability amidst global uncertainty and maintain the low inflation target.

OTHER INFORMATION	
Launching Date	: 16 Februari 2015
NAV on Lauching Date	: Rp 1,000/unit
Currency	: IDR
Total AUM DPLK Generali FI	: Rp 107,596,116,364.76
Total Unit	: 57,437,893.3400 units
Fund Manager	: Generali Indonesia
Custodian Bank	: Deutsche Bank
Valuation Method	: Daily

DISCLAIMER :

DPLK GENERALI FIXED INCOME IS A FUND ON UNIT-LINK PRODUCT OFFERED BY PT ASURANSI JIWA GENERALI INDONESIA. THIS REPORT HAS BEEN PREPARED BY PT ASURANSI JIWA GENERALI INDONESIA FOR INFORMATIONAL PURPOSE ONLY. THIS REPORT IS NOT A SOLICITATION TO SUBSCRIBE. ALL RELEVANT THINGS HAS BEEN CONSIDERED TO MAKE SURE THE REPORT IS CORRECT, BUT THERE IS NO GUARANTEE THAT THE INFORMATION IS ACCURATE AND COMPLETE. PT ASURANSI JIWA GENERALI INDONESIA SHALL ASSUME NO LIABILITY FOR ANY LOSS ARISING FROM RELIANCE ON IT. PAST PERFORMANCE IS NOT NECESSARILY A GUIDE TO FUTURE PERFORMANCE. THE UNIT PRICE MAY RISE AS WELL AS FALL AND AS SUCH PERFORMANCE CANNOT BE GUARANTEED. POTENTIAL INVESTOR SHOULD CONSULT THEIR FINANCIAL CONSULTANT BEFORE INVESTING. Internal

Internal

DPLK Generali Money Market

May 2024

MONEY MARKET UNIT LINK

ABOUT GENERALI GROUP

Generali Group is one of the largest global insurance and asset management providers. Established in 1831, it is present in over 50 countries in the world, with a total premium income of \in 82.5 billion in 2023. With almost 82,000 employees serving 70 million customers, the Group has a leading position in Europe and a growing presence in Asia and Latin America. At the heart of Generali's strategy is its Lifetime Partner commitment to customers, achieved through innovative and personalised solutions, best-in-class customer experience and its digitalised global distribution capabilities. The Group has fully embedded sustainability into all strategic choices, with the aim to create value for all stakeholders while building a fairer and more resilient society.

ABOUT GENERALI INDONESIA

PT Asuransi Jiwa Generali Indonesia (Generali Indonesia) is part of the Generali Group operating in Indonesia since 2008 and developing its insurance business through multiple distribution channels, including agency, bancassurance, corporate solutions, and direct channels. Aligned with the vision to become a Lifetime Partner for customers, Generali Indonesia offers innovative product solutions for life protection, health, critical illness, and retirement planning for individual and corporate customers.

Currently, Generali Indonesia is supported by more than 10,000 professional agents and is entrusted to protect over 400,000 customers in Indonesia. PT Asuransi Jiwa Generali Indonesia is licensed and supervised by the Financial Services Authority (OJK).

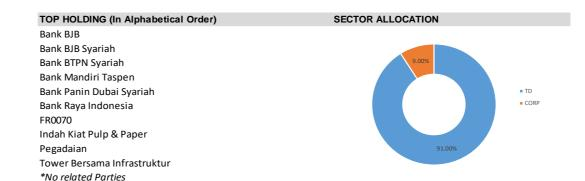
INVESTMENT OBJECTIVE

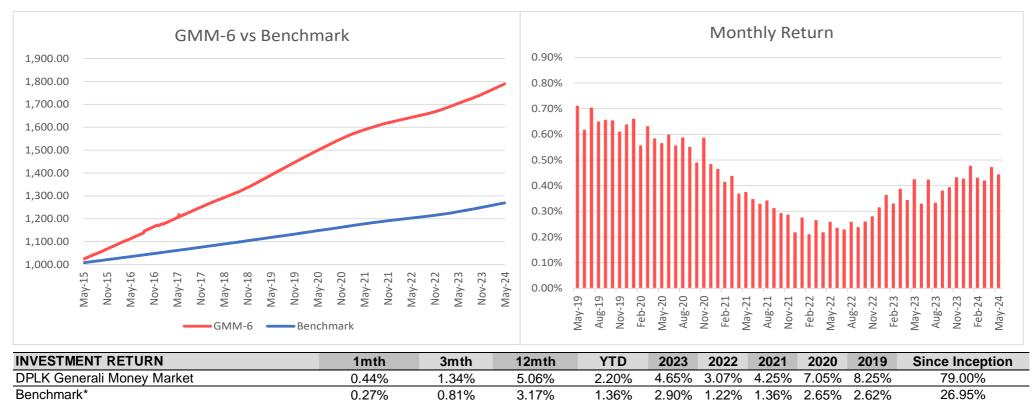
To preserve capital and to generate an attractive return in the short-term through a selective diversification of money market instruments.

RISK CATEGORY

Low

PORTFOLIO ALLOCATION DETAILS	
Cash	89.52%
Fix Income	10.48%
UNIT PRICE	1,797





*Bank Indonesia Deposit Rate Avg 1 Month

(Benchmark before Feb 2023: Average 1 Month Deposit of Bank Mandiri, Deutsche Bank and ANZ)

Market Commentary

DPLK Generali Money Market recorded performance of +0.44% in May 2024. The BI Board of Governors Meeting agreed on 21st-22nd May 2024 to hold the BI-Rate

at 6.25%, while also maintaining the Deposit Facility (DF) rate and Lending Facility (LF) rate at 5.50% and 7.00% respectively. This decision is consistent with the prostability focus of monetary policy, namely as a pre-emptive and forward-looking measure to maintain inflation within the 2.5%±1% target corridor in 2024 and 2025, which includes effectively sustaining foreign capital inflows and safeguarding Rupiah stability. Meanwhile, Bank Indonesia will maintain pro-growth macroprudential and payment system policies to foster sustainable economic growth. Bank Indonesia will hold an accommodative macroprudential policy stance to revive bank lending/financing to businesses and households. Payment system policy will be oriented towards bolstering reliable infrastructure and reinforcing the structure of the payment system industry, while expanding acceptance of payment system digitalisation.

OTHER INFORMATION

Launching Date	: 16 February 2015
NAV on Launching Date	: Rp 1,000/unit
Currency	: IDR
Total AUM	: Rp 380,682,844,300.26
Total Unit	: 211,839,958.9000 units
Fund Manager	: Generali Indonesia
Custodian Bank	: Deutsche Bank
Valuation Method	: Daily

DISCLAIMER :

DPLK GENERALI MONEY MARKET IS A FUND ON UNIT-LINK PRODUCT OFFERED BY PT ASURANSI JIWA GENERALI INDONESIA. THIS REPORT HAS BEEN PREPARED BY PT ASURANSI JIWA GENERALI INDONESIA FOR INFORMATIONAL PURPOSE ONLY. THIS REPORT IS NOT A SOLICITATION TO SUBSCRIBE. ALL RELEVANT THINGS HAS BEEN CONSIDERED TO MAKE SURE THE REPORT IS CORRECT, BUT THERE IS NO GUARANTEE THAT THE INFORMATION IS ACCURATE AND COMPLETE. PT ASURANSI JIWA GENERALI INDONESIA SHALL ASSUME NO LIABILITY FOR ANY LOSS ARISING FROM RELIANCE ON IT. PAST PERFORMANCE IS NOT NECESSARILY A GUIDE TO FUTURE PERFORMANCE. THE UNIT PRICE MAY RISE AS WELL AS FALL AND AS SUCH PERFORMANCE CANNOT BE GUARANTEED. POTENTIAL INVESTOR SHOULD CONSULT THEIR FINANCIAL CONSULTANT BEFORE INVESTING.